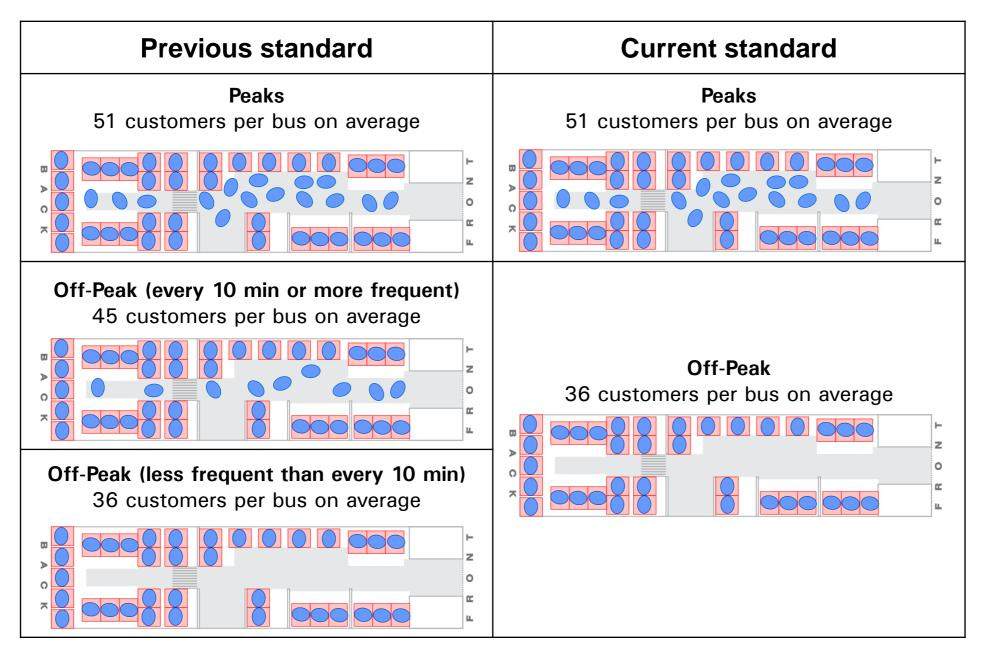


Crowding standards

- Comfort, capacity, frequency
- By vehicle type & time
- Recent changes to off-peak crowding standard



Crowding standards



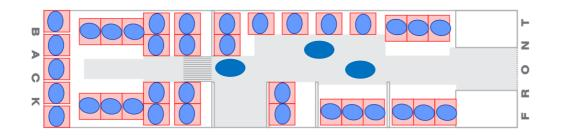


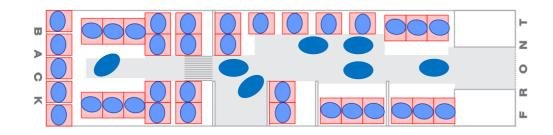
Crowding standards

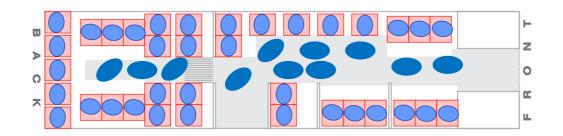
Previous standard					Current standard				
Mode	Routes	Peak periods	Off-peak periods	Total periods	Mode	Routes	Peak periods	Off-peak periods	Total periods
Bus	43	25	45	70	Bus	54	25	118	143
Streetcar	5	5	7	12	Streetcar	8	5	25	30
Rapid Transit	2	3	2	5	Rapid Transit	2	3	2	5
Total	50	33	54	87	Total	64	33	145	178



Examples of off-peak crowding







10% Overcrowded36 Seated, 3 Standees(84 periods less than 10%)

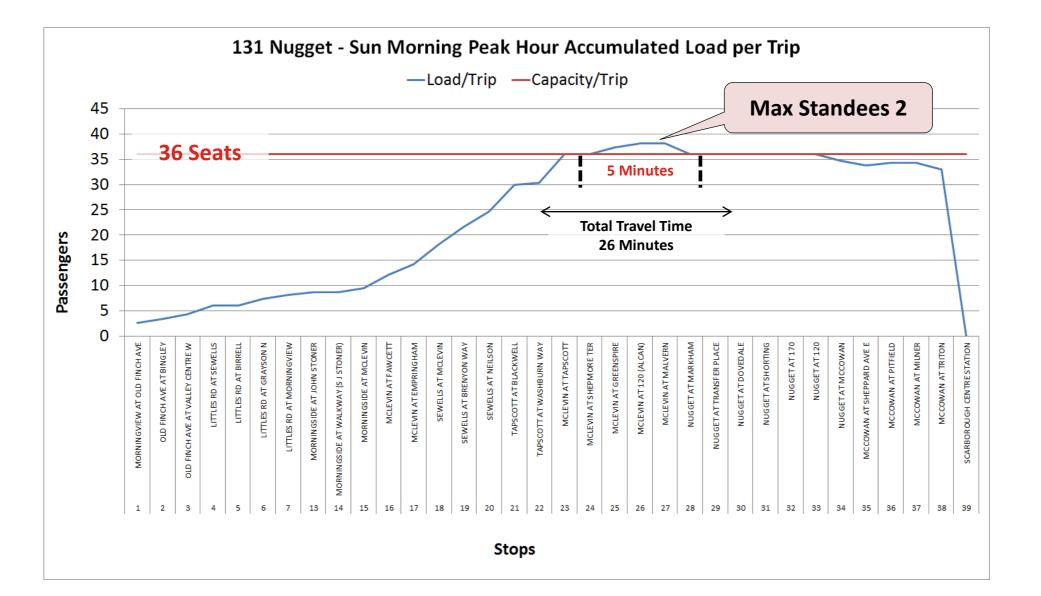
20% Overcrowded36 Seated, 7 Standees(24 periods btw 10%-20%)

30% Overcrowded

36 Seated, 11 Standees (6 periods btw 20%-30%) (4 periods greater than 30%)

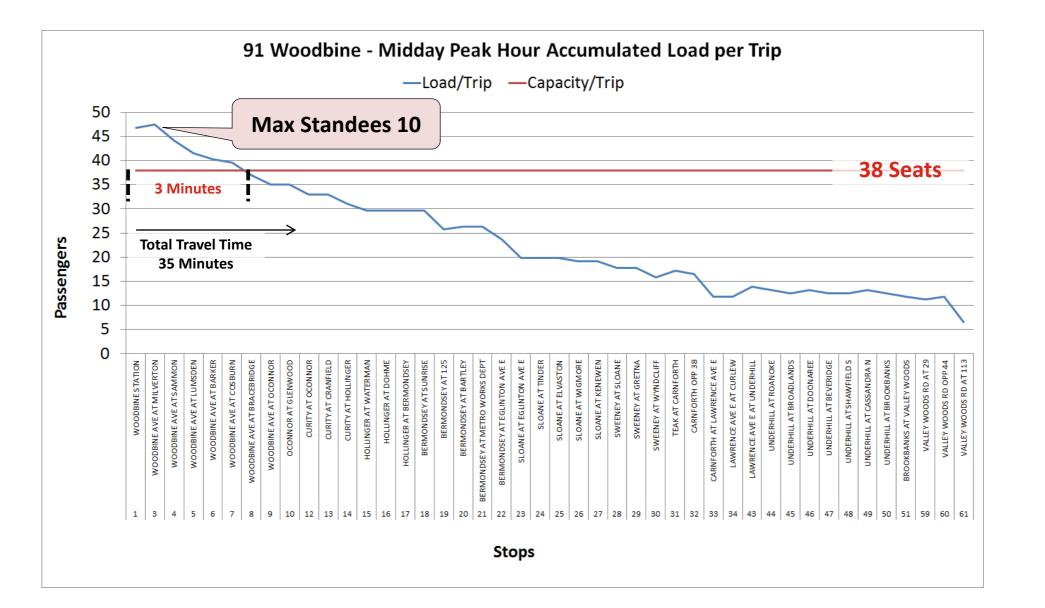


<10% overcrowded in off-peak





20-30% overcrowded in off-peak







Plan to reduce overcrowding

- Priority 1: Bus Peak Periods
- Priority 2: Bus Off-Peak Periods (Greater than 30% overcrowded)
- Priority 3: Bus Off-Peak Periods (Remaining)

